

# 22-23 Climate Survey for Students

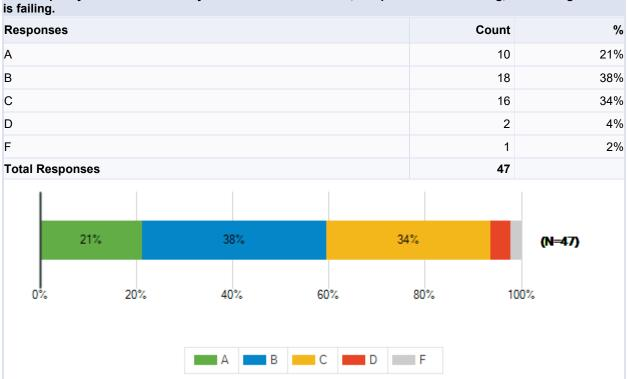
**Survey Results** 

#### **Beasley Elementary**

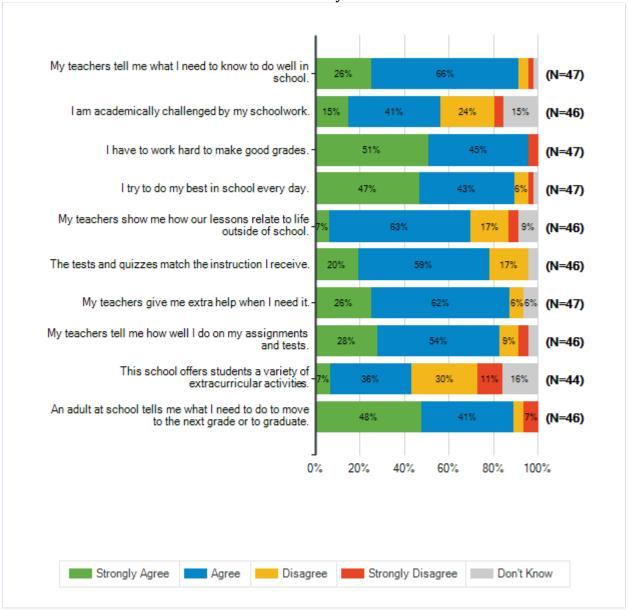
Lamar Consolidated ISD February 1 - March 21, 2023



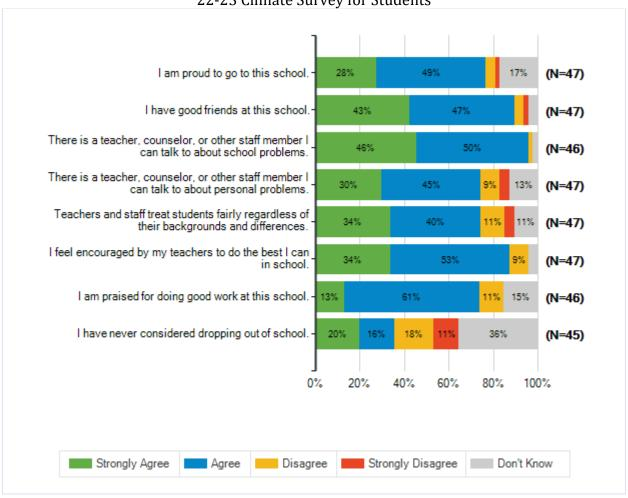
Students receive grades of A, B, C, D or F to report the quality of their work. What grade would you give the overall quality of the education at your school? On this scale, A represents outstanding, C is average and F is failing.



&r	nbsp						
Но	ow strongly do you agree or d	lisagree wit	h each of th	e following sta	atements?		
		Strongly Agree	Agree	Disagree	Strongly Disagree	Don't Know	Total Responses
	My teachers tell me what I	12	31	2	1	1	
(a)	need to know to do well in school.	26%	66%	4%	2%	2%	47
	l	7	19	11	2	7	
(b)	I am academically challenged by my schoolwork.	15%	41%	24%	4%	15%	46
	I have to weak hand to make	24	21	0	2	0	
(c)	I have to work hard to make good grades.	51%	45%	0%	4%	0%	47
	I try to do my host in school	22	20	3	1	1	
(d)	I try to do my best in school every day.	47%	43%	6%	2%	2%	47
	My teachers show me how	3	29	8	2	4	
(e)	our lessons relate to life outside of school.	7%	63%	17%	4%	9%	46
	The tests and quizzes match	9	27	8	0	2	
(f)	the instruction I receive.	20%	59%	17%	0%	4%	46
	My toochore sive me cytra	12	29	3	0	3	
(g)	My teachers give me extra help when I need it.	26%	62%	6%	0%	6%	47
	My teachers tell me how well	13	25	4	2	2	
(h)	I do on my assignments and tests.	28%	54%	9%	4%	4%	46
	This school offers students a	3	16	13	5	7	
(i)	variety of extracurricular activities.	7%	36%	30%	11%	16%	44
	An adult at school tells me	22	19	2	3	0	
(j)	what I need to do to move to the next grade or to graduate.	48%	41%	4%	7%	0%	46



&r	ıbsp						
Но	w strongly do you agree or d	lisagree wit	h each of th	e following sta	atements?		
		Strongly Agree	Agree	Disagree	Strongly Disagree	Don't Know	Total Responses
	I am proud to go to this	13	23	2	1	8	
(a)	school.	28%	49%	4%	2%	17%	47
	Lhave wood friends at this	20	22	2	1	2	
(b)	I have good friends at this school.	43%	47%	4%	2%	4%	47
	There is a teacher, counselor,	21	23	1	0	1	
(c)	or other staff member I can talk to about school problems.	46%	50%	2%	0%	2%	46
	There is a teacher, counselor, or other staff member I can	14	21	4	2	6	
(d)	talk to about personal problems.	30%	45%	9%	4%	13%	47
	Teachers and staff treat students fairly regardless of	16	19	5	2	5	
(e)	their backgrounds and differences.	34%	40%	11%	4%	11%	47
	I feel encouraged by my	16	25	4	0	2	
(f)	teachers to do the best I can in school.	34%	53%	9%	0%	4%	47
	Lam project for doing good	6	28	5	0	7	
(g)	I am praised for doing good work at this school.	13%	61%	11%	0%	15%	46
	I have mayon considered	9	7	8	5	16	
(h)	I have never considered dropping out of school.	20%	16%	18%	11%	36%	45

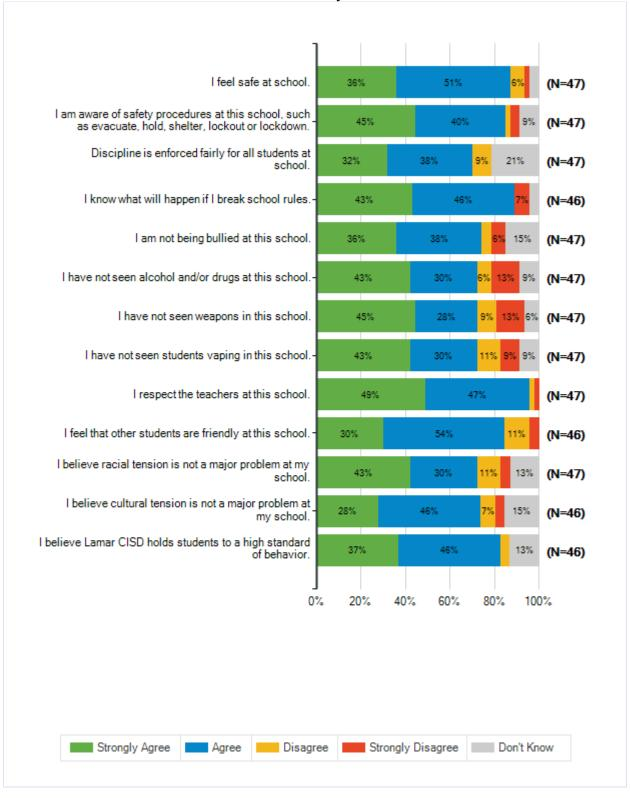


П	w strongly do you agree or d	isagree wit	h each of the	following st	atements?		
		Strongly Agree	Agree	Disagree	Strongly Disagree	Don't Know	Total Response
	I receive support that	8	26	2	1	9	
a)	addresses my individual needs.	17%	57%	4%	2%	20%	46
	I receive the support I need to	14	24	3	1	5	
o)	prepare for the next grade level/life after high school.	30%	51%	6%	2%	11%	47
		14	26	5	0	2	
c)	My teacher(s) is/are available when needed.	30%	55%	11%	0%	4%	47
		3	22	8	4	8	
d)	I adapt to changes easily.	7%	49%	18%	9%	18%	45
		8	17	10	7	4	
e)	I handle frustrations well.	17%	37%	22%	15%	9%	46
	I can complete all my	7	20	14	2	3	
f)	assignments in a timely manner.	15%	43%	30%	4%	7%	46
	I receive support that addres			17%	57%	20%	N=46)
		vel/life after h		30%	51%	6% 11%	N=47)
	My teacher(s) is/are	e available wh	nen needed	30%	55%	11%	N=47)
	I	adapt to char	nges easily7	% 49%	18%	9% 18% (	N=45)
		l handle frustr	rations well	17% 37	% 22%	15% 9% (	N=46)
	I can complete all my assignr	ments in a tim	ely manner	15% 43	3%	30% 7% (	N=46)
			0%	20%	40% 60%	80% 100%	
			076	20%	40% 60%	80% 100%	•
	Strongly Agree	Agree	Disagre	e Stron	gly Disagree	Don't Knov	v

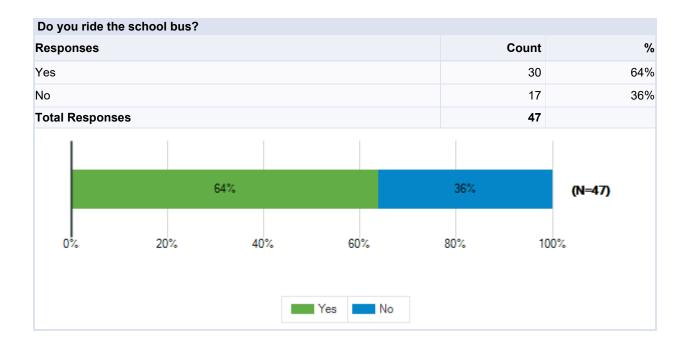
&r	nbsp						
Нс	ow strongly do you agree or d	lisagree with	each of the	following sta	tements?		
		Strongly Agree	Agree	Disagree	Strongly Disagree	Don't Know	Total Responses
	A principal, teacher, guidance counselor, or college &	0	0	0	0	0	
(a)	career facilitator has given me advice on how to apply for scholarships.	0%	0%	0%	0%	0%	0
	A principal, teacher, guidance counselor, or college & career facilitator has given	0	0	0	0	0	
(b)		0%	0%	0%	0%	0%	0
	A principal, teacher, guidance counselor, or college &	0	0	0	0	0	
(c)	career facilitator has explored post-high school career and education paths with me.	0%	0%	0%	0%	0%	0
	TI	here were n	o response	es to this qu	estion.		

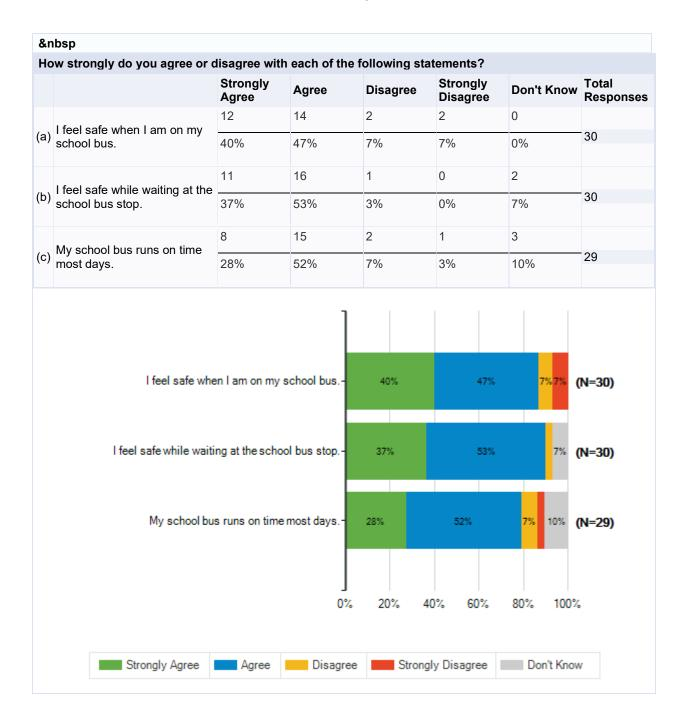
parents/guardians ask me out my day at school.	24 51%	19	3	0	1	
out my day at school.	51%					
	0170	40%	6%	0%	2%	47
parents/guardians	9	17	15	2	4	
rticipate in school activities h me.	19%	36%	32%	4%	9%	47
parents/guardians	18	16	3	2	5	
inchers about how I am ing in school.	41%	36%	7%	5%	11%	44
parents/guardians or	22	13	7	2	2	
e with my homework if I	48%	28%	15%	4%	4%	46
					· ·	N=47)
,,,	,	,			•	. 4.7
			1576	30 /6	5%	N=47)
My parents/guardians comm about I	unicate with i now I am doir	my teachers ng in school.	41%	36%	7% 11% (	N=44)
			48%	28%	15%	N=46)
		ر 0%	i 20%	40% 60%	80% 100%	
Trick ir	imunicate with my chers about how I am ag in school. parents/guardians or er family members help with my homework if I.  My parents/guardians ask me My parents/guardians partic	municate with my chers about how I am ag in school.  parents/guardians or er family members help with my homework if I 48%  My parents/guardians ask me about my day and a selection of the selec	municate with my chers about how I am ag in school.  parents/guardians or ar family members help with my homework if I 48% 28%  My parents/guardians ask me about my day at school.  My parents/guardians participate in school activities with me.  My parents/guardians communicate with my teachers about how I am doing in school.  The property of the pr	Immunicate with my chers about how I am ag in school.  parents/guardians or er family members help with my homework if I  My parents/guardians ask me about my day at school.  My parents/guardians participate in school activities with me.  My parents/guardians communicate with my teachers about how I am doing in school.  My parents/guardians or other family members help me with my homework if I ask.	Immunicate with my chers about how I am any ch	imunicate with my chers about how I am gi in school.  parents/guardians or er family members help with my homework if I  My parents/guardians ask me about my day at school.  My parents/guardians participate in school activities with me.  My parents/guardians communicate with my teachers about how I am doing in school.  My parents/guardians or other family members help me with my homework if I ask.

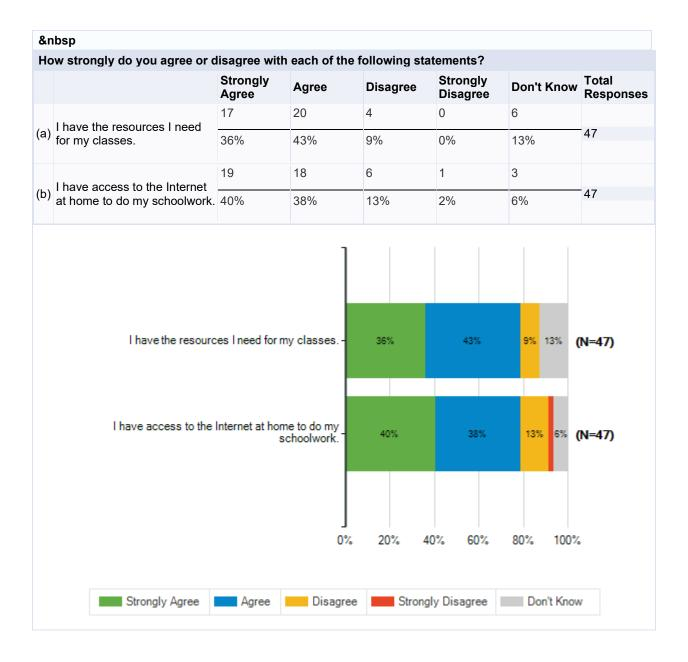
	bsp						
Но	w strongly do you agree or d		h each of th	e following sta			
		Strongly Agree	Agree	Disagree	Strongly Disagree	Don't Know	Total Responses
		17	24	3	1	2	
(a)	I feel safe at school.	36%	51%	6%	2%	4%	47
	I am aware of safety procedures at this school,	21	19	1	2	4	
(b)	such as evacuate, hold, shelter, lockout or lockdown.	45%	40%	2%	4%	9%	47
	Discipling is enforced fairly	15	18	4	0	10	
(c)	Discipline is enforced fairly for all students at school.	32%	38%	9%	0%	21%	47
	I know what will bannon if I	20	21	0	3	2	
(d)	I know what will happen if I break school rules.	43%	46%	0%	7%	4%	46
	I am not being bullied at this	17	18	2	3	7	
(e)	school.	36%	38%	4%	6%	15%	47
	I have not seen alcohol	20	14	3	6	4	
(f)	and/or drugs at this school.	43%	30%	6%	13%	9%	47
	I have not seen weapons in	21	13	4	6	3	
(g)	this school.	45%	28%	9%	13%	6%	47
	I have not seen students	20	14	5	4	4	
(h)	vaping in this school.	43%	30%	11%	9%	9%	47
	I respect the teachers at this	23	22	1	1	0	
(i)	school.	49%	47%	2%	2%	0%	47
		14	25	5	2	0	
(j)	I feel that other students are friendly at this school.	30%	54%	11%	4%	0%	46
	I believe racial tension is not	20	14	5	2	6	
(k)	a major problem at my school.	43%	30%	11%	4%	13%	47
	I believe cultural tension is	13	21	3	2	7	
(I)	not a major problem at my school.	28%	46%	7%	4%	15%	46
	I believe Lamar CISD holds	17	21	2	0	6	
(m)	students to a high standard of behavior.	37%	46%	4%	0%	13%	46

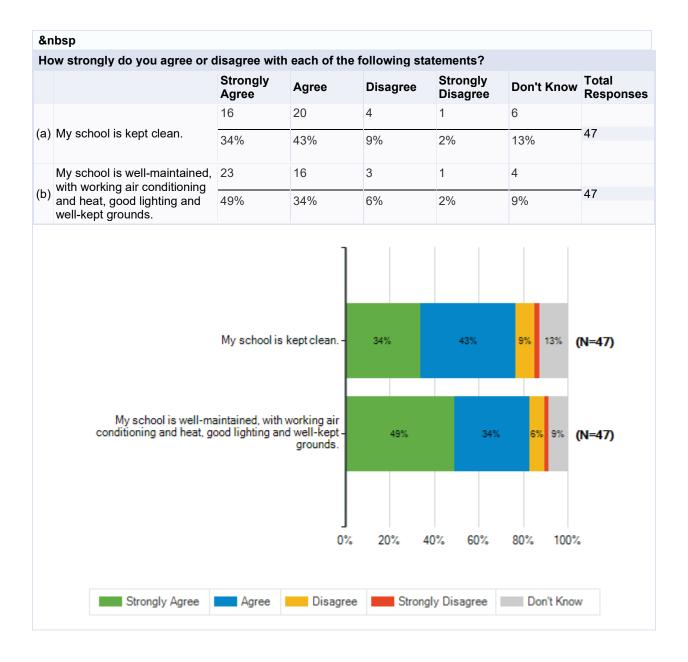


Ju	llying	Strongly			Strongly		Total
		Agree	Agree	Disagree	Disagree	Don't Know	Responses
	If I tell a teacher or other adult that someone is bullying me,	21	17	5	2	2	
1)	that person will do something to help.	45%	36%	11%	4%	4%	47
	Students here make it clear	9	15	10	4	7	
၁)	that bullying is not tolerated.	20%	33%	22%	9%	16%	45
	Taashara hara maka it alaar	30	14	0	1	1	
	Teachers here make it clear that bullying is not tolerated.	65%	30%	0%	2%	2%	46
	If I tell a teacher or oth bullying me, that person v	her adult that : will do someth	someone is ing to help.	45%	36%	11%	N=47)
	If I tell a teacher or otl bullying me, that person v	her adult that will do someth	someone is ing to help.	45%	36%	11%	N=47)
	If I tell a teacher or oti bullying me, that person v Students here make it	will do someth	ning to help. ¯		36% 13% 22%		N=47) N=45)
	bullying me, that person v Students here make it	will do someth	ling to help. The state of the				
	bullying me, that person v	will do someth	ling to help. The state of the		13% 22%	9% 16% (	
	bullying me, that person v Students here make it	will do someth	llying is not tolerated.	20%	13% 22%	9% 16% (	N=45)
	bullying me, that person v Students here make it	will do someth	llying is not tolerated.	20%	13% 22%	9% 16% (	N=45) N=46)



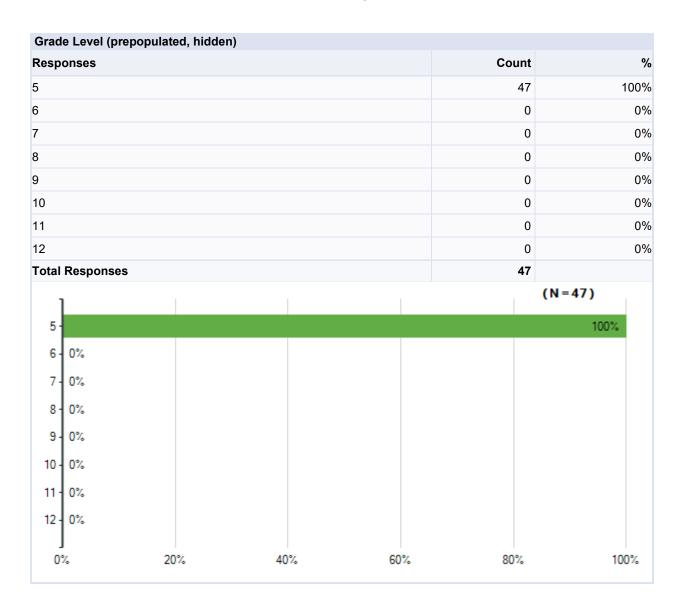


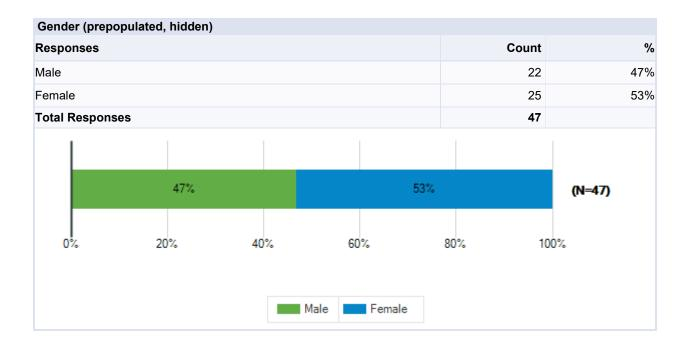


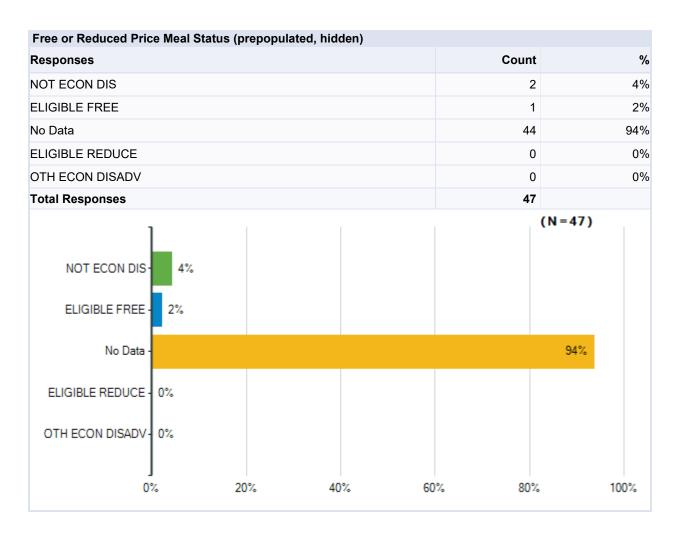


#### **Overall Perceptions of Equity** Thinking about Lamar CISD, how strongly do you agree or disagree with each of the following statements? **Strongly** Strongly **Total** Agree Disagree **Don't Know** Agree Disagree Responses 18 16 1 0 11 All students have equitable (a) access and opportunity to 46 39% 2% 35% 0% 24% succeed. 15 15 1 14 1 The district distributes (b) resources equitably to all 46 2% 33% 33% 2% 30% schools in the district. The campus equitably 16 17 1 0 12 represents students and (c) families of diverse 46 35% 37% 2% 0% 26% backgrounds. 15 16 2 0 13 (d) Curriculum materials are culturally diverse. 46 33% 35% 4% 0% 28% All students have equitable access and opportunity to 39% 35% 24% (N=46)succeed. The district distributes resources equitably to all 33% 30% (N=46)schools in the district. The campus equitably represents students and families 35% 26% (N=46)of diverse backgrounds. Curriculum materials are culturally diverse. -33% 28% (N=46)0% 20% 40% 60% 80% 100% Agree Strongly Agree Disagree Strongly Disagree Don't Know

#### **Culture and Climate** Thinking about your school, how strongly do you agree or disagree with each of the following statements? Strongly Strongly Total Agree Disagree **Don't Know** Agree Disagree Responses 25 17 2 0 3 School leaders and staff at (a) my school are welcoming to 47 53% 4% 36% 0% 6% families of all cultures. School leaders and staff at 25 15 1 5 1 my school are welcoming to 47 families of all economic 53% 32% 2% 2% 11% backgrounds. School leaders and staff at 27 13 1 1 4 my school are welcoming to (c) families of all 46 59% 2% 2% 9% 28% races/ethnicities. 24 14 2 1 6 School leaders and staff at (d) my school are welcoming to 47 51% 30% 4% 2% 13% families of all religions. 2 School leaders and staff at 24 12 1 7 my school are welcoming to families who speak 46 52% 26% 2% 4% 15% languages other than English. School leaders and staff at my school are welcoming to 53% 36% families of all cultures. School leaders and staff at my school are welcoming to 53% families of all economic backgrounds. School leaders and staff at my school are welcoming to 59% (N=46)families of all races/ethnicities. School leaders and staff at my school are welcoming to 51% 30% 13% (N=47)families of all religions. School leaders and staff at my school are welcoming to 52% 15% (N=46)families who speak languages other than English. 0% 20% 40% 60% 80% 100% Strongly Agree Agree Disagree Strongly Disagree



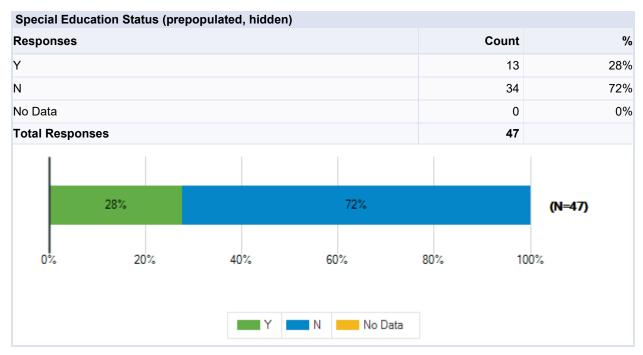




Language Spoken at Home(prepopulated, hidden) Responses	Count	%
<u> </u>		
AFRIKAANS	0	0%
AKAN	0	0%
ALBANIAN, TOSK	0	0%
AMHARIC	0	0%
ARABIC	0	0%
BALINESE	0	0%
BENGALI	0	0%
BOSNIAN	0	0%
BURMESE	0	0%
CAMBODIAN	0	0%
CANTONESE	0	0%
CEBUANO	0	0%
CHAOCHOW/TEOCHIU	0	0%
CHINESE	0	0%
CROATIAN	0	0%
CROW	0	0%
CZECH	0	0%
EFIK	0	0%
ENGLISH	23	49%
ESKIMO	0	0%
ESTONIAN	0	0%
ETHIOPIC	0	0%
EWE	0	0%
FARSI	0	0%
FINNISH	0	0%
FRENCH	0	0%
FUKIEN/HOKKIEN	0	0%
GERMAN	0	0%
GUJARATI	0	0%
HAINANESE	0	0%
HAITIAN-CREOLE	0	0%
HAKKA	0	0%
HAUSA	0	0%
HEBREW	0	0%
HINDI	0	0%
HUNGARIAN	0	0%
IBO/IGBO	0	0%
		0%

22 25 diffiate barvey for beateries		
INDONESIAN	0	0%
ITALIAN	0	0%
JAPANESE	0	0%
KACHE	0	0%
KONKANI	0	0%
KOREAN	0	0%
KRIO	0	0%
KURDISH	0	0%
LAOTIAN	0	0%
LINGALA	0	0%
LITHUANIAN	0	0%
LUGANDA	0	0%
MALAY	0	0%
MALAYALAM	0	0%
MANDARIN	0	0%
MANDE	0	0%
MARATHI	0	0%
NATIVE AMERICAN LANGUAGES	0	0%
NEPALI	0	0%
NORWEGIAN	0	0%
No Data	0	0%
ORIYA	0	0%
OTHER LANGUAGES	0	0%
PANJABI	0	0%
PASHTO	0	0%
PILIPINO	0	0%
POLISH	0	0%
PORTUGUESE	0	0%
RUSSIAN	0	0%
SAMOAN	0	0%
SERBIAN	0	0%
SHANGHAI	0	0%
SHONA	0	0%
SIKKIMESE	0	0%
SINDHI	0	0%
SINHALESE	0	0%
SOMALI	0	0%
SOTHO	0	0%
SPANISH	24	51%
SWAHILI	0	0%
SWEDISH	0	0%

TAIWANESE/FORMOSAN/MIN NAN	0	0%
TAMIL	0	0%
TELUGU	0	0%
THAI	0	0%
TIBETAN	0	0%
TIGRINYA	0	0%
TIWA	0	0%
TURKISH	0	0%
UKRAINIAN	0	0%
URDU	0	0%
VIETNAMESE	0	0%
YORUBA	0	0%
Total Responses	47	





Race/Ethnicity (prepopulated, hidden)		
Responses	Count	%
Vhite	34	72%
sian	0	0%
merican Indian or Alaskan Native	3	6%
Black or African American	7	15%
lative Hawaiian or Other Pacific Islander	3	6%
otal Responses	47	
White - Asian - 0%  American Indian or Alaskan Native - 6%  Black or African American - 15%  Native Hawaiian or Other Pacific Islander - 6%	72%	(N = 47)

